The School District of Sarasota County, FL									
Governmental Balance Sheet	Account								dum Only
July 31, 2010	Number	General	Debt Service	Capital Projects	Special Revenue	Food Service	Internal Service	2011	2010
ASSETS									
Cash and Cash Equivalents	1110	1,310,084.03	5,000.06	1,133,512.21	24,659.03	82,409.57	69,585.02	2,625,249.92	1,198,626.04
Cash with Fiscal Agent	1114			38,231,324.74				38,231,324.74	55,215,571.64
Investments	1160	57,601,705.32	1,525,380.25	102,447,154.63	232,523.58	687,560.69	23,180,180.05	185,674,504.52	185,912,740.22
Accounts Receivable	1130	117,100.74					75,000.00	192,100.74	354,825.00
Due from Other Funds	1140	1,097,969.87	30,753.22	136,727.74	136,327.20	25,075.05	24,972.22	1,451,825.30	1,350,176.81
Due from Other Agencies	1220	710,377.50		320,539.08	740,497.42			1,771,414.00	293,834.85
Inventory	1150	883,400.66				1,026,894.73		1,910,295.39	1,624,298.29
Prepaid Items	1230	1,909,946.56					11,881.00	1,921,827.56	2,554,684.16
Total Assets		63,630,584.68	1,561,133.53	142,269,258.40	1,134,007.23	1,821,940.04	23,361,618.29	233,778,542.17	248,504,757.01
LIABILITIES AND FUND BALANCES				_					
LIABILITIES									
Payroll Deductions and Withholdings	2170	588,827.75						588,827.75	613,495.16
Accounts Payable	2120	399,204.91					42,487.30	441,692.21	39,416.67
Matured Bonds Payable	2180		19,000.00					19,000.00	19,000.00
Matured Interest Payable	2190		29,872.50			_		29,872.50	29,872.50
Estimated Liability Self Insurance	2270						7,476,270.24	7,476,270.24	7,620,158.26
Compensated Absences	2330						140,509.98	140,509.98	129,492.25
Deposits Payable	2220	19,300.00						19,300.00	20,300.00
Due to Other Agencies	2230	628,740.19					24,589.26	653,329.45	1,103,925.82
Due to Other Funds	2160	222,377.85		1,081,082.94	143,354.33	4,782.78	227.40	1,451,825.30	1,350,176.81
Deferred Revenue	2410				990,652.90			990,652.90	972,904.05
Total Liabilities		1,858,450.70	48,872.50	1,081,082.94	1,134,007.23	4,782.78	7,684,084.18	11,811,280.33	11,898,741.52
FUND BALANCES									
Reserved		10,065,485.53	1,512,261.03	42,741,685.96		1,026,894.73		55,346,327.25	99,430,521.81
Undesignated		51,706,648.45		98,446,489.50		790,262.53	15,677,534.11	166,620,934.59	137,175,493.68
Total Fund Balances	2700	61,772,133.98	1,512,261.03	141,188,175.46	0.00	1,817,157.26	15,677,534.11	221,967,261.84	236,606,015.49
Total Liabilities and Fund Balances		63,630,584.68	1,561,133.53	142,269,258.40	1,134,007.23	1,821,940.04	23,361,618.29	233,778,542.17	248,504,757.01

		General Fund						
The School District of Sarasota County, FL								
Revenue & Expenditures - Budget And Actual	Account		Amounts	Actual	Percentage of	Prior YTD	Differnece	%
July 31, 2010	Number	Original	Current	Amounts	Current Budget	Actual	Increase/(Decrease)	Increase/(Decrease)
REVENUES								
Federal Direct	3100	323,374.00	323,374.00	18,687.38	5.78%	14,285.66	4,401.72	30.81%
Federal Through State	3200	1,163,250.00	1,163,250.00		0.00%		0.00	
State Sources	3300	68,054,353.00	68,054,353.00	5,769,170.84	8.48%	7,356,648.25	(1,587,477.41)	-21.58%
Local Sources	3400	277,841,354.00	277,841,354.00	710,875.23	0.26%	1,249,573.60	(538,698.37)	-43.11%
Total Revenues		347,382,331.00	347,382,331.00	6,498,733.45	1.87%	8,620,507.51	(2,121,774.06)	-24.61%
EXPENDITURES								
Current:								
Instruction	5000		242,296,497.00	5,863,643.56	2.42%	6,499,998.91	(636,355.35)	-9.79%
Pupil Personnel Services	6100	22,007,231.00	22,007,231.00	387,074.53	1.76%	428,569.07	(41,494.54)	-9.68%
Instructional Media Services	6200	5,137,578.00	5,137,578.00	126,599.87	2.46%	107,111.28	19,488.59	18.19%
Instruction and Curriculum Development Services	6300	2,194,346.00	2,194,346.00	93,688.94	4.27%	155,809.93	(62,120.99)	-39.87%
Instructional Staff Training Services	6400	1,442,521.00	1,442,521.00	88,140.49	6.11%	61,901.17	26,239.32	42.39%
Instruction Related Technolgy	6500	1,445,470.00	1,445,470.00	89,163.16	6.17%	101,114.32	(11,951.16)	-11.82%
Board	7100	1,472,811.00	1,472,811.00	43,326.94	2.94%	82,828.87	(39,501.93)	-47.69%
General Administration	7200	2,125,277.00	2,125,277.00	138,582.25	6.52%	184,684.86	(46,102.61)	-24.96%
School Administration	7300	17,983,166.00	17,983,166.00	939,352.15	5.22%	924,193.07	15,159.08	1.64%
Facilities Acquisition and Construction	7410		0.00				0.00	
Fiscal Services	7500	2,022,865.00	2,022,865.00	178,165.02	8.81%	156,223.94	21,941.08	14.04%
Food Services	7600	73,669.00	73,669.00		0.00%		0.00	
Central Services	7700	5,550,847.00	5,550,847.00	445,953.22	8.03%	448,524.33	(2,571.11)	-0.57%
Pupil Transportation Services	7800	16,988,911.00	16,988,911.00	449,566.61	2.65%	384,980.42	64,586.19	16.78%
Operation of Plant	7900	36,403,034.00	36,403,034.00	1,880,818.07	5.17%	2,195,254.14	(314,436.07)	-14.32%
Maintenance of Plant	8100	17,021,891.00	17,021,891.00	930,255.28	5.47%	1,059,235.40	(128,980.12)	-12.18%
Administrative Tech Services	8200	2,367,767.00	2,367,767.00	87,553.85	3.70%	499,073.23	(411,519.38)	-82.46%
Community Services	9100	1,078,522.00	1,078,522.00	19,144.87	1.78%	16,828.05	2,316.82	13.77%
Debt Service	9200						0.00	
Total Expenditures		377,612,403.00	377,612,403.00	11,761,028.81	3.11%	13,306,330.99	(1,545,302.18)	-11.61%
Excess (Deficiency) of Revenues Over (Under) Expenditures		(30,230,072.00)	(30,230,072.00)	(5,262,295.36)	17.41%	(4,685,823.48)	(576,471.88)	12.30%
OTHER FINANCING SOURCES (USES)								
Other Financing Sources	3700						0.00	
Transfers In	3600	21,106,466.00	21,106,466.00	131,797.00	0.62%	135,856.00	(4,059.00)	-2.99%
Transfers Out	9700	(698,812.00)	(698,812.00)		0.00%		0.00	
Total Other Financing Sources (Uses)		20,407,654.00	20,407,654.00	131,797.00	0.65%	135,856.00	(4,059.00)	-2.99%
Net Change in Fund Balances		(9,822,418.00)	(9,822,418.00)	(5,130,498.36)		(4,549,967.48)	(580,530.88)	12.76%
Fund Balances, Prior Year	2800	66,907,356.00	66,907,356.00	66,902,632.34		59,030,875.00	7,871,757.34	13.33%
Adjustment to Fund Balances	2891	(4,724.00)	(4,724.00)					
Fund Balances, Current Year	2700	57,080,214.00	57,080,214.00	61,772,133.98	108.22%	54,480,907.52	7,291,226.46	13.38%

		Debt Service						
The School District of Sarasota County, FL								
Revenue & Expenditures - Budget And Actual	Account	Budgeted	Amounts	Actual	Percentage of	Prior YTD	Differnece	%
July 31, 2010	Number	Original	Current	Amounts	Current Budget	Actual	Increase/(Decrease)	Increase/(Decrease)
REVENUES								
Federal Direct	3100							
Federal Through State	3200							
State Sources	3300	2,297,881.00	2,297,881.00		0.00%		0.00	
Local Sources	3400			5,661.58	100.00%	11,082.76	(5,421.18)	-48.92%
Total Revenues		2,297,881.00	2,297,881.00	5,661.58	0.25%	11,082.76	(5,421.18)	-48.92%
EXPENDITURES								
Current:								
Instruction	5000							
Pupil Personnel Services	6100							
Instructional Media Services	6200							
Instruction and Curriculum Development Services	6300							
Instructional Staff Training Services	6400							
Instruction Related Technolgy	6500							
Board	7100							
General Administration	7200							
School Administration	7300							
Facilities Acquisition and Construction	7410							
Fiscal Services	7500							
Food Services	7600							
Central Services	7700							
Pupil Transportation Services	7800							
Operation of Plant	7900							
Maintenance of Plant	8100							
Administrative Tech Services	8200							
Community Services	9100							
Debt Service	9200	24,463,247.00	24,463,247.00	341,585.56	1.40%		341,585.56	100.00%
Total Expenditures		24,463,247.00	24,463,247.00	341,585.56	1.40%	0.00	341,585.56	
Excess (Deficiency) of Revenues Over (Under) Expenditures	,	(22,165,366.00)	(22,165,366.00)	(335,923.98)	1.52%	11,082.76	(347,006.74)	-3131.05%
OTHER FINANCING SOURCES (USES)								
Long-term Debt Proceeds & Sales of Capital Assets	3700							
Transfers In	3600	24,703,138.00	24,703,138.00		0.00%		0.00	
Transfers Out	9700							
Total Other Financing Sources (Uses)		24,703,138.00	24,703,138.00	0.00	0.00%	0.00	0.00	
Net Change in Fund Balances		2,537,772.00	2,537,772.00	(335,923.98)		11,082.76	(347,006.74)	-3131.05%
Fund Balances, Prior Year	2800	1,848,185.00	1,848,185.00	1,848,185.01		1,830,443.42	17,741.59	0.97%
Adjustment to Fund Balances	2891							
Fund Balances, Current Year	2700	4,385,957.00	4,385,957.00	1,512,261.03		1,841,526.18	(329,265.15)	-17.88%

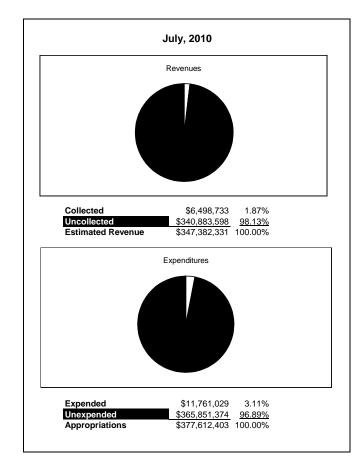
		Capital Projects						
The School District of Sarasota County, FL								
Revenue & Expenditures - Budget And Actual	Account	Budgeted	Amounts	Actual	Percentage of	Prior YTD	Differnece	%
July 31, 2010	Number	Original	Current	Amounts	Current Budget	Actual	Increase/(Decrease)	Increase/(Decrease)
REVENUES								
Federal Direct	3100							
Federal Through State	3200							
State Sources	3300	4,062,430.00	4,062,430.00	131,797.00	3.24%	135,856.00	(4,059.00)	
Local Sources	3400	80,091,191.00	80,091,191.00	7,063,484.66	8.82%	3,319,023.78	3,744,460.88	112.82%
Total Revenues		84,153,621.00	84,153,621.00	7,195,281.66	8.55%	3,454,879.78	3,740,401.88	108.26%
EXPENDITURES								
Current:								
Instruction	5000							
Pupil Personnel Services	6100							
Instructional Media Services	6200							
Instruction and Curriculum Development Services	6300							
Instructional Staff Training Services	6400							
Instruction Related Technolgy	6500							
Board	7100							
General Administration	7200							
School Administration	7300							
Facilities Acquisition and Construction	7410	244,147,447.00	244,147,447.00	2,670,819.76	1.09%	(7,052,611.31)	9,723,431.07	-137.87%
Fiscal Services	7500							
Food Services	7600							
Central Services	7700							
Pupil Transportation Services	7800							
Operation of Plant	7900							
Maintenance of Plant	8100							
Administrative Tech Services	8200							
Community Services	9100							
Debt Service	9200							
Total Expenditures		244,147,447.00	244,147,447.00	2,670,819.76	1.09%	(7,052,611.31)	9,723,431.07	-137.87%
Excess (Deficiency) of Revenues Over (Under) Expenditure	8	(159,993,826.00)	(159,993,826.00)	4,524,461.90	-2.83%	10,507,491.09	(5,983,029.19)	-56.94%
OTHER FINANCING SOURCES (USES)								
Sale of Bonds, Loans and Fixed Assets	3700	119,527,488.00	119,527,488.00	0.00	0.00%		0.00	
Transfers In	3600	,						
Transfers Out	9700	(45,809,604.00)	(45,809,604.00)	(131,797.00)	0.29%	(135,856,00)	4.059.00	
Total Other Financing Sources (Uses)		73,717,884.00	73,717,884.00	(131,797.00)	-0.18%	(135,856.00)	4,059.00	
Net Change in Fund Balances		(86,275,942.00)		4,392,664.90		10,371,635.09	(5,978,970.19)	-57.65%
Fund Balances, Prior Year	2800	136,767,458.00	136,767,458.00	136,795,510.56		154,427,248.64	(17,631,738.08)	-11.42%
Adjustment to Fund Balances	2891	28,053.00	28,053.00	, ,		. , ,	(,,,)	-1112/0
Fund Balances, Current Year	2700	50,519,569.00	50,519,569.00	141,188.175.46		164,798,883.73	(23,610,708.27)	-14.33%

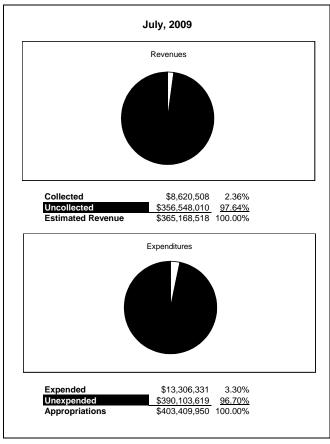
	Special Revenue								
The School District of Sarasota County, FL									
Revenue & Expenditures - Budget And Actual	Account	Budgeted	Amounts	Actual	Percentage of	Prior YTD	Differnece	%	
July 31, 2010	Number	Original	Current	Amounts	Current Budget	Actual	Increase/(Decrease)	Increase/(Decrease)	
REVENUES									
Federal Direct	3100	1,970,857.00	1,970,857.00	9,559.75	0.49%	791.00	8,768.75	1108.57%	
Federal Through State	3200	46,872,767.00	46,872,767.00	296,502.06	0.63%	208,457.99	88,044.07	42.24%	
State Sources	3300								
Local Sources	3400	641,338.00	641,338.00	15,041.77	2.35%	2,152.81	12,888.96	598.70%	
Total Revenues		49,484,962.00	49,484,962.00	321,103.58	0.65%	211,401.80	109,701.78	51.89%	
EXPENDITURES									
Current:									
Instruction	5000	31,663,745.00	31,663,745.00	66,512.26	0.21%	88,201.06	(21,688.80)	-24.59%	
Pupil Personnel Services	6100	7,183,086.00	7,183,086.00	13,710.83	0.19%	27,393.64	(13,682.81)	-49.95%	
Instructional Media Services	6200	157,373.00	157,373.00		0.00%		0.00		
Instruction and Curriculum Development Services	6300	1,664,403.00	1,664,403.00	59,247.55	3.56%	32,050.24	27,197.31	84.86%	
Instructional Staff Training Services	6400	5,292,576.00	5,292,576.00	74,718.25	1.41%	33,647.81	41,070.44	122.06%	
Instruction Related Technolgy	6500		0.00				0.00		
Board	7100		0.00				0.00		
General Administration	7200	908,386.00	908,386.00	29,181.96	3.21%	24,026.97	5,154.99	21.46%	
School Administration	7300						0.00		
Facilities Acquisition and Construction	7410	51,672.00	51,672.00	20,814.56	40.28%	230.98	20,583.58	8911.41%	
Fiscal Services	7500		0.00				0.00		
Food Services	7600		0.00						
Central Services	7700	150,000.00	150,000.00	875.00	0.58%		875.00	100.00%	
Pupil Transportation Services	7800	869,804.00	869,804.00	4,725.00	0.54%	5,060.10	(335.10)	-6.62%	
Operation of Plant	7900	831,820.00	831,820.00	48,679.00	5.85%		48,679.00	100.00%	
Maintenance of Plant	8100		0.00						
Administrative Tech Services	8200								
Community Services	9100	712,097.00	712,097.00	2,639.17	0.37%	791.00	1,848.17		
Debt Service	9200								
Total Expenditures		49,484,962.00	49,484,962.00	321,103.58	0.65%	211,401.80	109,701.78	51.89%	
Excess (Deficiency) of Revenues Over (Under) Expenditure	s	0.00	0.00	0.00		0.00	0.00		
OTHER FINANCING SOURCES (USES)									
Long-term Debt Proceeds & Sales of Capital Assets	3700								
Transfers In	3600								
Transfers Out	9700								
Total Other Financing Sources (Uses)		0.00	0.00	0.00		0.00	0.00		
Net Change in Fund Balances		0.00	0.00	0.00		0.00	0.00		
Fund Balances, Prior Year	2800	0.00	0.00	0.00		0.00	0.00		
Adjustment to Fund Balances	2891								
Fund Balances, Current Year	2700	0.00	0.00	0.00		0.00	0.00		

		Food Service						
The School District of Sarasota County, FL								
Revenue & Expenditures - Budget And Actual	Account	Budgeted	Amounts	Actual	Percentage of	Prior YTD	Differnece	%
July 31, 2010	Number	Original	Current	Amounts	Current Budget	Actual	Increase/(Decrease)	Increase/(Decrease)
REVENUES								
Federal Direct	3100							
Federal Through State	3200	10,206,555.00	10,206,555.00		0.00%		0.00	0.00%
State Sources	3300	160,787.00	160,787.00		0.00%			
Local Sources	3400	6,810,433.00	6,810,433.00	12,730.19	0.19%	5,881.13	6,849.06	116.46%
Total Revenues		17,177,775.00	17,177,775.00	12,730.19	0.07%	5,881.13	6,849.06	116.46%
EXPENDITURES			_		_			
Current:								
Instruction	5000							
Pupil Personnel Services	6100							
Instructional Media Services	6200							
Instruction and Curriculum Development Services	6300							
Instructional Staff Training Services	6400							
Instruction Related Technolgy	6500							
Board	7100							
General Administration	7200							
School Administration	7300							
Facilities Acquisition and Construction	7410							
Fiscal Services	7500							
Food Services	7600	16,330,864.00	16,330,864.00	193,808.41	1.19%	172,895.99	20,912.42	12.10%
Central Services	7700							
Pupil Transportation Services	7800							
Operation of Plant	7900							
Maintenance of Plant	8100							
Administrative Tech Services	8200							
Community Services	9100							
Debt Service	9200							
Total Expenditures		16,330,864.00	16,330,864.00	193,808.41	1.19%	172,895.99	20,912.42	12.10%
Excess (Deficiency) of Revenues Over (Under) Expenditures		846,911.00	846,911.00	(181,078.22)	-21.38%	(167,014.86)	(14,063.36)	8.42%
OTHER FINANCING SOURCES (USES)								
Long-term Debt Proceeds & Sales of Capital Assets	3700						0.00	
Transfers In	3600						0.00	
Transfers Out	9700		0.00				0.00	
Total Other Financing Sources (Uses)		0.00	0.00	0.00		0.00	0.00	
Net Change in Fund Balances		846,911.00	846,911.00	(181,078.22)		(167,014.86)	(14,063.36)	8.42%
Fund Balances, Prior Year	2800	1,998,235.00	1,998,235.00	1,998,235.48		851,488.96	1,146,746.52	134.68%
Adjustment to Fund Balances	2891							
Fund Balances, Current Year	2700	2,845,146.00	2,845,146.00	1,817,157.26		684,474.10	1,132,683.16	165.48%

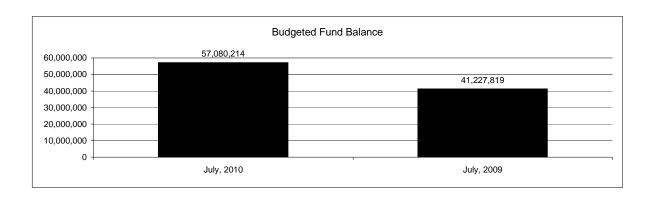
		Internal Service Fund						
The School District of Sarasota County, FL								
Revenue & Expenditures - Budget And Actual	Account	Budgeted	Amounts	Actual	Percentage of	Prior YTD	Differnece	%
July 31, 2010	Number	Original	Current	Amounts	Current Budget	Actual	Increase/(Decrease)	Increase/(Decrease)
REVENUES								
Federal Direct	3100							
Federal Through State	3200							
State Sources	3300							
Local Sources	3400	2,679,496.00	2,679,496.00	261,852.71	9.77%	489,732.94	(227,880.23)	-46.53%
Total Revenues		2,679,496.00	2,679,496.00	261,852.71	9.77%	489,732.94	(227,880.23)	-46.53%
EXPENDITURES								
Current:								
Instruction	5000							
Pupil Personnel Services	6100							
Instructional Media Services	6200							
Instruction and Curriculum Development Services	6300							
Instructional Staff Training Services	6400							
Instruction Related Technolgy	6500							
Board	7100							
General Administration	7200							
School Administration	7300							
Facilities Acquisition and Construction	7410							
Fiscal Services	7500							
Food Services	7600							
Central Services	7700	5,713,337.00	5,713,337.00	507,418.14	8.88%	481,540.24	25,877.90	5.37%
Pupil Transportation Services	7800							
Operation of Plant	7900							
Maintenance of Plant	8100							
Administrative Tech Services	8200							
Community Services	9100							
Debt Service	9200							
Total Expenditures		5,713,337.00	5,713,337.00	507,418.14	8.88%	481,540.24	25,877.90	5.37%
Excess (Deficiency) of Revenues Over (Under) Expenditure	8	(3,033,841.00)	(3,033,841.00)	(245,565.43)	8.09%	8,192.70	(253,758.13)	-3097.37%
OTHER FINANCING SOURCES (USES)								
Long-term Debt Proceeds & Sales of Capital Assets	3700							
Transfers In	3600	698,812.00	698,812.00	0.00		0.00	0.00	
Transfers Out	9700							
Total Other Financing Sources (Uses)		698,812.00	698,812.00	0.00		0.00	0.00	
Change in Net Assets		(2,335,029.00)	(2,335,029.00)	(245,565.43)		8,192.70	(253,758.13)	-3097.37%
Net Assets, Prior Year	2800	15,923,101.00	15,923,101.00	15,923,099.54		14,792,031.26	1,131,068.28	7.65%
Adjustment to Net Assets	2891		·					
Net Assets, Current Year	2700	13,588,072.00	13,588,072.00	15,677,534.11		14,800,223.96	877,310.15	5.93%

General Fund

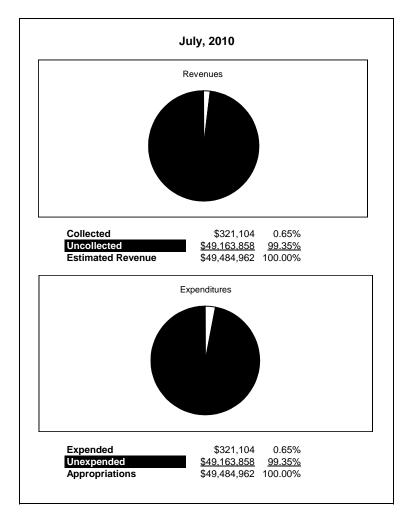


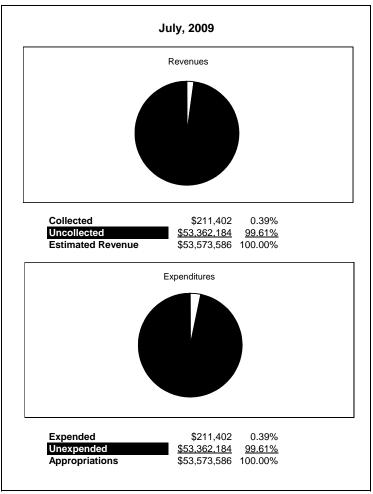


General Fund

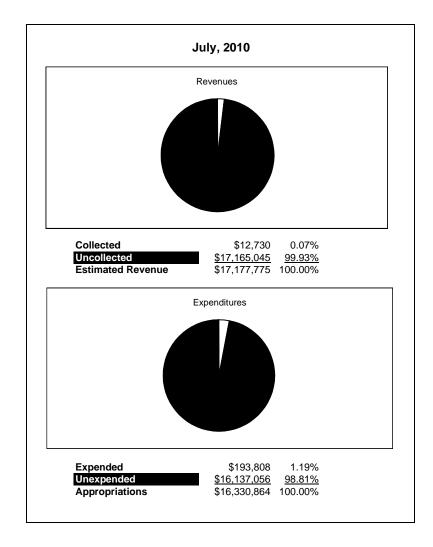


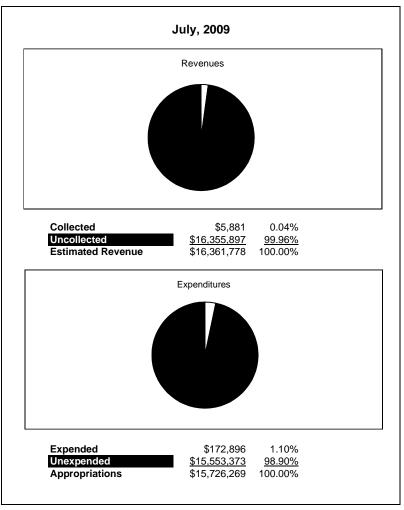
Special Revenue Fund



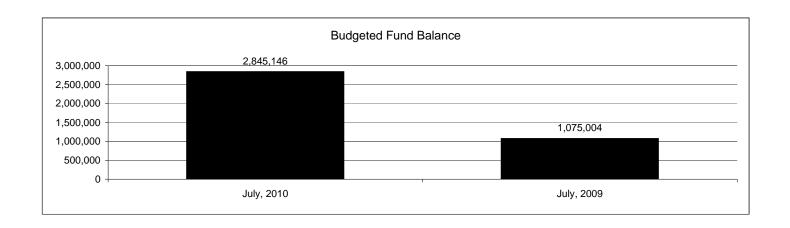


Food Service Fund

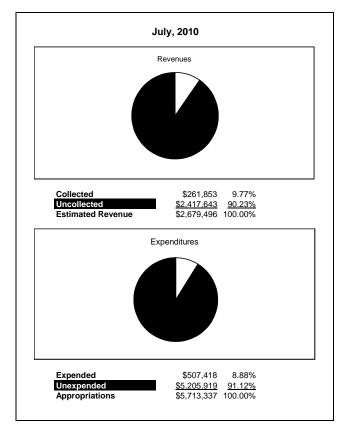


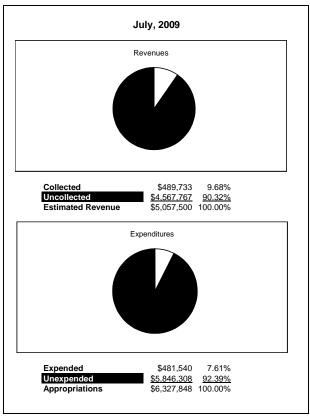


Food Service Fund



Internal Service Fund





Internal Service Fund

